


# 晶创和立科技

## **GL20516**

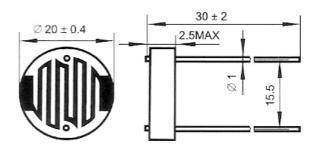
### MINIATURE CADMIUM SULPHIDE PHOTOCONDUCTIVE CELL



### **FEATURES**

- Miniature open frame package
- Epoxy coated
- Moisture resistant
- Spectral response similar to the human eye
- Applications include dusk-dawn lighting control

### LIGHT DEPENDENT RESISTOR



**Dimensions in millimetres** 

### SPECIFICATION AND PERFORMANCE

Model	Vmax (VDC)	Pmax (mW)	Ambient temp(°C)	neak I	Light Resistance at 10Lux (KΩ)	Resistance	Gamm a value at 100- 10Lux	Response Time (ms) T	
								Rise Time	Decay time
GL20516	500	500	-30~+70	560	5-10	1	0.6	20	30

### **Measuring Conditions**

### 1. Light resistance:

Measured at 10 Lux with standard light A (2854K color temperature) and 2hr illumination at 400-600 lux prior to testing.

### 2. Dark Resistance:

Measured 10 senconds after closed 10 lux.

### 3. Gamma Characteristic:

Between 10 lux and 100 lux and given by y = Ig(R10/R100)

R10 R100 Cell resistance at 10 lux and 100 lux

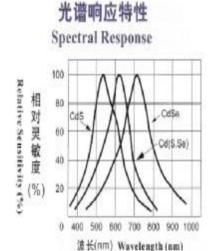
The error of  $\gamma$  is  $\pm$  0.1.

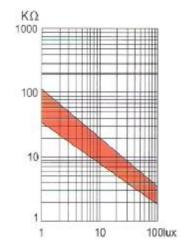
#### 4. Pmax:

Max. power dissipation at ambient temperature of 25  $^{\circ}$ C.

### 5. Vmax:

Max. voltage in darkness that may be applied to the cell continuously.







深圳市晶创和立科技有限公司 SHENZHEN JINGCHUANGHELI TECHNOLOGY CO., LTD.

TEL: +86-755-2321 0829 FAX: +86-755-2321 0825

Http://www.szjchl.com E-mail:heli@szjchl.com

广东省 深圳市 龙华新区民治街道牛栏前天宫安防大厦 9CF013 室