


## Vishay Foil Resistors

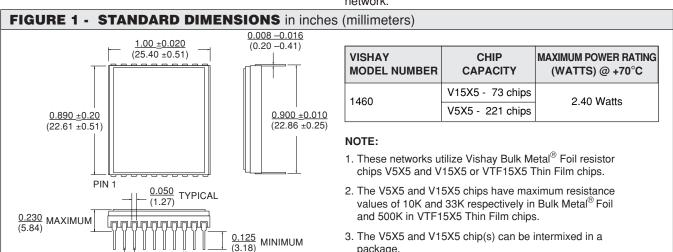
# Bulk Metal<sup>®</sup> Foil Technology 20 Pin Dual-In-Line Hermetic Resistor Network



The 20 pin 1 inch x 1 inch side brazed ceramic package is a good choice for a variety of applications. The footprint of this package is frequently used in metal enclosures and open face circuitry as well as the side brazed ceramic package offered by Vishay. Select Model 1476 for lower profile and additional pins. This network can contain up to 221 V5X5 resistor chips. Review data sheet "7 Technical Reasons to Specify Bulk® Metal Foil Resistor Networks."

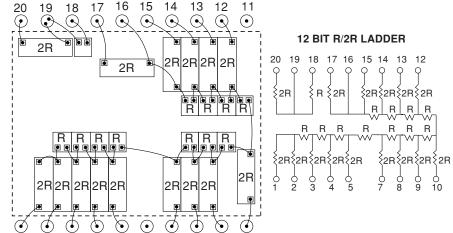
#### **ORDERING INFORMATION - 1460 PARTS**

Networks are built to your requirements. Send your schematic and electrical requirements to the Applications Engineering Department. (See data sheet "Network Worksheet.") A unique part number will be assigned which defines all aspects of your network.



# FIGURE 2 - SAMPLE CIRCUIT DESIGNS AND CHIP LAYOUTS NOTE: Usable area is represented by the dotted lines— a rectangle 0.650 Inches x 0.850 Inches. Illustrations not to scale. Chips shown undersize for clarity. Drawing view is from the top looking down into the package.

0.015 -0.022 (0.38 -0.56)



8

**TYPICAL** 

The 12 Bit R/2R Ladder features the inherent stability of Vishay metal foil resistor networks. It provides ±1/2 LSB accuracy over the MIL temperature range of - 55°C to +125°C. This Vishay network is Pin-for-Pin compatible with the TRW Model 5420 Series and Beckman Model 811 Series. However, it features low TCR. high speed, low noise, and the inherently stable performance of Vishay Bulk Metal® Foil resistive components, in addition to improved environmental characteristics, due to the hermetic sealing.

SALES

ISRAEL: foilsales.israel@vishay.com
 FRANCE/SWITZERLAND/SOUTHERN EUROPE: foilsales.eusouth@vishay.com
 AMERICAS: foilsales.usa@vishay.com
 ASIA/JAPAN: foilsales.asia@vishay.com
 UK/HOLLAND/SCANDINAVIA: foilsales.eunorth@vishay.com
 GERMANY/CZECH REPUBLIC/AUSTRIA: foilsales.eucentral@vishay.com

5 6

0.100

(2.54) TYPICAL



Vishay

### **Disclaimer**

All product specifications and data are subject to change without notice.

Vishay Intertechnology, Inc., its affiliates, agents, and employees, and all persons acting on its or their behalf (collectively, "Vishay"), disclaim any and all liability for any errors, inaccuracies or incompleteness contained herein or in any other disclosure relating to any product.

Vishay disclaims any and all liability arising out of the use or application of any product described herein or of any information provided herein to the maximum extent permitted by law. The product specifications do not expand or otherwise modify Vishay's terms and conditions of purchase, including but not limited to the warranty expressed therein, which apply to these products.

No license, express or implied, by estoppel or otherwise, to any intellectual property rights is granted by this document or by any conduct of Vishay.

The products shown herein are not designed for use in medical, life-saving, or life-sustaining applications unless otherwise expressly indicated. Customers using or selling Vishay products not expressly indicated for use in such applications do so entirely at their own risk and agree to fully indemnify Vishay for any damages arising or resulting from such use or sale. Please contact authorized Vishay personnel to obtain written terms and conditions regarding products designed for such applications.

Product names and markings noted herein may be trademarks of their respective owners.

Revision: 18-Jul-08

Document Number: 91000 www.vishay.com