IEC Appliance Inlet C20, Screw-on Mounting, Rear Side, PCB Terminal



C20



70° C

See below:

Approvals and Compliances

Description - Panel Mount :		References We recommend for new ap	oplications the type GSP4	
Screw-on mounting , from rear-side - Appliance Inlet , Pin temperature 70 °C , Protection class I - For PCB mounting		Weblinks pdf datasheet, html-datasheet, General Product Information, Distributor Stock-Check, Accessories, Detailed request for product, Microsite		
Technical Data				
Ratings IEC	16A / 250 VAC; 50 Hz	appliance inlet/-outlet	C20 acc. to IEC 60320-1	
Ratings UL/CSA	20A / 250VAC; 60Hz		UL 60320-1, CSA C22.2 no. 60320-1	
Dielectric Strength	> 3 kVAC between L-N		(for cold conditions) pin-temperature 70	
	> 1.5 kVAC between L/N-PE (1 min/50 Hz)	-	°C, 16A, Protection Class I	
Allowable Operation Temperature	-25 °C to 70 °C			
IP-Protection	from front side IP 20 acc. to IEC 60529			

Approvals and Compliances

Detailed information on product approvals, code requirements, usage instructions and detailed test conditions can be looked up in Details about Approvals

Approvals

Insulation cover

Material: Housing

Terminal

The approval mark is used by the testing authorities to certify compliance with the safety requirements placed on electronic products. Approval Reference Type: 1601

Suitable for appliances with protection

For PCB mounting Solder terminal Thermoplastic, black, UL 94V-0

class I acc. to IEC 61140

Approval Logo	Certificates	Certification Body	Description
3 05	KEMA Approvals	KEMA	Certificate Number:
c FL °us	UL Approvals	UL	UL File Number: E96454
(M)	CQC Approvals	CQC	CCC Certificate Number:

Product standards

Product standards that are referenced

Organization	Design	Standard	Description
<u>IEC</u>	Designed according to	IEC 60320-1	Appliance couplers for household and similar general purposes
(ŲL)	Designed according to	UL 60320-1	Standard for Attachment Plugs and Receptacles
CSA Group	Designed according to	CSA C22.2 no. 60320-1	General Use Receptacles, Attachment Plugs, and Similar Wiring Devices

Application standards

Application standards where the product can be used

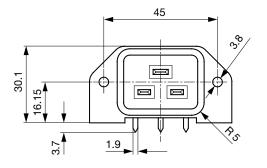
Organization	Design	Standard	Description
<u>IEC</u>	Designed for applications acc.	IEC/UL 60950	IEC 60950-1 includes the basic requirements for the safety of information technologyequipment.

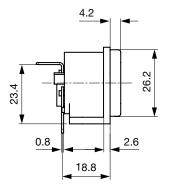
Compliances

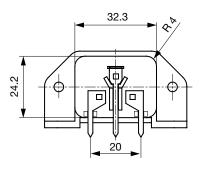
The product complies with following Guide Lines

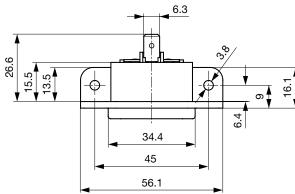
Identification	Details	Initiator	Description
C€	CE declaration of conformity	SCHURTER AG	The CE marking declares that the product complies with the applicable requirements laid down in the harmonisation of Community legislation on its affixing in accordance with EU Regulation 765/2008.
ROHS	RoHS	SCHURTER AG	EU Directive RoHS 2011/65/EU
©	China RoHS	SCHURTER AG	The law SJ / T 11363-2006 (China RoHS) has been in force since 1 March 2007. It is similar to the EU directive RoHS.
REACH	REACH	SCHURTER AG	On 1 June 2007, Regulation (EC) No 1907/2006 on the Registration, Evaluation, Authorization and Restriction of Chemicals 1 (abbreviated as "REACH") entered into force.

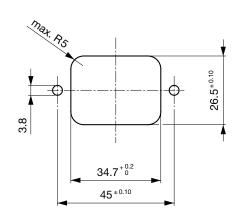
Dimensions [mm]

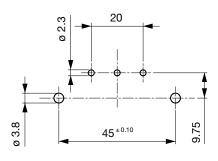












Panel cut-out and Drilling diagram

Config. Code


Туре

1601 - H - A B C 0- D - E I

1601 - **H** - A B C 0- D - E I = Type

The characters are placeholders for the correspondingly keys of selections from the key tables.

Configuration



Terminal Ground	Configuration key
PCB-terminal long (additional quick-connect terminal 6.3 x 0.8 mm)	6
Symbols similar as in table A	
1601 - H - A B C 0- D - E I = Color	
Color	Configuration key
Black	Α
1601 - H - A B C 0- D - E I = Style Style	Configuration
•	key
flange with through holes	-
	key
flange with through holes	key
flange with through holes 1601 - H - A B C O- D - E I = Additional Terminals	key 2 Configuration

All Variants

Terminals L / N	Terminal Ground	Color	Additional Terminals	Config. Code	Order Number
PCB-terminal standard	PCB-terminal long (additional quick- connect terminal 6.3 x 0.8 mm)	Black	additional quick connect terminal 6.3 x 0.8 mm on L and N	1601-X-4460-A-29	6163.0018
PCB-terminal standard	PCB-terminal long (additional quick- connect terminal 6.3 x 0.8 mm)	Black	without additional terminal on L and N	1601-X-4460-A-20	6163.0019

The listet variants should be available from stock Other versions on request www.schurter.com/contact

Most Popular.

Availability for all products can be searched real-time:https://www.schurter.com/en/Stock-Check/Stock-Check-SCHURTER

Packaging unit

50 Pcs

Mating Outlets/Connectors

Category / Description



Connector Overview complete

IEC Connector C19, Rewireable, Straight	4795
IEC Connector C19, Rewireable, Angled	4790
IEC Connector C19, Rewireable, Straight	0104U

Connector further types to 1601





Cord Sets 16 A, Europlug, 2.5 m, Connector IEC C19, H05VV-F3G1.5, black 6004.0395		
Cord Sets 16 A, Interconnection, 1.0 m, Connector IEC C19, H05VV-F3G1.5, black	6020.0392	
Cord Sets 16 A, Interconnection, 2.0 m, Connector IEC C19, H05W-F3G1.5, black	6020.0394	
Cord Sets 16 A, North America, 2.5 m, Connector IEC C19, SJT 3x14 AWG, black	6009.5195	

Power Supply Cord further types to 1601

Mating Outlets/Connectors shuttered



Power Cord Overview complete

Overview Power Cord with IEC Appliance Connector C19, V-Lock, straight VAC19KS

Power Cord further types to 1601