

T92 Series Two-pole Power Relay

- 30/40/50A switching capability
- Designed to control compressor loads to 3.5 tons, 110LRA / 25.3FLA
- Meets requirements of UL 508 and UL 873 spacings 8mm through air, 9.5mm over surface
- Meets requirements of VDE 8mm spacing, 4kV dielectric coil-tocontact
- Meets requirements of UL Class F construction
- UL approved for 600VAC switching (1.5HP)
- Screw terminal version (consult factory for availability, ratings)
- Anti-explosive version available (Meets EN 60079-15)
- WG version available (Meets EN 60335-1)

Typical applications

HVAC, residential / commercial appliances, industrial controls, charging

Approvals
UL E22575; CSA LR48471; VDE 40019600; TUV R 50083843 0008;
TUV 15090924 002; TUV 15090883 001
Technical data of approved types on request.

Contact Data		
Туре	T92	T92H
Contact arrangement	2 form A (NO)	2 form A (NO)
	2 form C (CO)	
Rated voltage	277VAC	
Max. switching voltage	600VAC	
Rated current	30A/40A NO; 3A NC	50A NO
Overload current*	60A NO; 4.5A NC	75A NO
Contact material	Ag Alloy	
Min. recommended contact load	500mA (NO), 12VAC	or 5VDC
	100mA (NC), 12VAC	or 5VDC
Frequency of operation, with load	360 cycles p	er hour
Operate/release time max.,		
including bounce	25/25ms	
Initial contact resistance	< 100 mΩ at 6V	DC 1A

^{*}Note: Minimum electrical endurance 50 cycles

Contact ratings1) (T92H Type)

	ugo (u)po/	
UL508		
NO	50A, 277VAC, resistive, 85°C	6x10 ³
Note: Coil	voltage 12-48VDC covered in UL approval	

Contact ratings 1) (T92 Type)

Contact ratings (192 Type)			
Туре	Load	Cycles	
UL508			
AgCdO			
NO	40A, 277VAC, resistive	6x10 ³	
NO	30A, 277VAC, resistive (DC coil only)	250×10 ³	
NO	30A, 277VAC, resistive (AC coil only)	100×10 ³	
NO	10A, 600VAC, resistive	250x10 ³	
NO	1HP, 120VAC	100x10 ³	
NO	3HP, 240VAC	1x10 ³	
NO	1.5HP, 480 or 600VAC	100x10 ³	
NO	110LRA/25.3FLA, 240VAC	100x10 ³	
NO	7.3A, 240VAC, pilot duty	100x10 ³	
NO	20A, 28VDC, resistive	100x10 ³	
NO	TV10, 120VAC	25x10 ³	
NC	3A, 277VAC	100x10 ³	
NC	2A, 480VAC, general purpose	100x10 ³	
NC	1A, 600VAC	100x10 ³	













Contact ratings 1) (T	92 Type) (co	ntinued)
-----------------------	--------------	----------

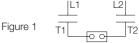
Load	Cycles
40A, 240VAC, resistive 85°C	$50x10^{3}$
30A, 277VAC, resistive (DC coil only)	250x10 ³
30A, 277VAC, resistive (AC coil only)	100x10 ³
20A, 506VAC, resistive	100x10 ³
1.5HP, 120VAC, 2 pole making/breaking (Fig.1)	100x10 ³
3HP, 240VAC, 3 phase (DC coil only)	100x10 ³
3HP, 480VAC, 3 phase (DC coil only)	100x10 ³
2HP, 600VAC, 3 phase (DC coil only)	100x10 ³
/ X (Cd Free), wash tight	
30A, 250VAC, resistive	$100x10^3$
30A, 400VAC, resistive	100x10 ³
20A, 480VAC, resistive	100x10 ³
mount relays	
20A, 400VAC	100x10 ³
3A, 400VAC	$30x10^3$
20A NO / 3A NC, 400VAC	30x10 ³
unt relays	
30A, 400VAC	100x10 ³
3A, 400VAC	$30x10^3$
30A NO / 3A NC, 400VAC	30x10 ³
sealed type	
30A 250VAC, 25°C	100x10 ³
break device	
15A 480VAC	100x10 ³
	40A, 240VAC, resistive 85°C 30A, 277VAC, resistive (DC coil only) 30A, 277VAC, resistive (AC coil only) 20A, 506VAC, resistive 1.5HP, 120VAC, 2 pole making/breaking (Fig.1) 3HP, 240VAC, 3 phase (DC coil only) 3HP, 480VAC, 3 phase (DC coil only) 2HP, 600VAC, 3 phase (DC coil only) 4X (Cd Free), wash tight 30A, 250VAC, resistive 30A, 400VAC, resistive 20A, 480VAC, resistive 20A, 400VAC 3A, 400VAC

ARI 780-86 Endurance Test (section 6.6):

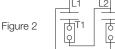
HVAC Definite Purpose Contactor Standard

Normally Open Contacts

Single Phase/Two Pole (Both poles together switching a single load) 110 LRA, 25.3 FLA, 200K operations (DC Coil)



Single Phase Per Pole (Single load per pole) 110 LRA, 18 FLA, 200K operations (DC Coil). 60 LRA, 14 FLA, 200K operations (AC Coil).



1) Contact ratings at 25°C (unless otherwise noted) with relay properly vented. FLA, LRA ratings are compatible with 3.5 ton compressor applications.

 Mechanical endurance

 T92
 10x10⁶ ops.

 T92H
 1x10⁶ ops



Coil Data	
Coil voltage range	5 to 110VDC; 12 to 240VAC
Max. coil power	1.7W; 4.0VA
Max. coil temperature	155°C
Coil insulation system according UL	Class F

Coil ver	sions, DC co	il (D type)			
Coil	Rated	Operate	Release	Coil	Rated coil
code	voltage ²⁾	voltage ³⁾	voltage	resistance	power
	VDC	VDC	VDC	$\Omega \pm 10\%$	W
5	5	3.75	0.6	14.9	
6	6	4.5	0.6	22	
9	9	6.75	0.9	48	
12	12	9	1.2	86	
18	18	13.5	1.8	197	1.7W/
22	22	16.5	2.2	294	Min. 0.41W
24	24	18	2.4	350	hold
36	36	27	3.6	767	
48	48	36	4.8	1390	
110	110	82.5	11	7255	
120	120	90	12	8514	

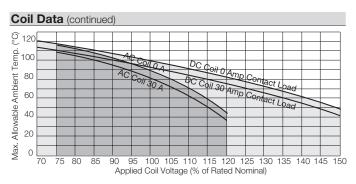
2) For T92H type, after the energization time of 100ms with rated voltage, the coil requires a reduction of the coil voltage to 50% of rated voltage.

Coil versions, AC coil (A type)

0011 11	,,,,,,,,,,,,,,,,,,,,,,,,,,,,,,,,,,,,,,,		, pc,			
Coil	Rated	Frequency	Operate	Release	Coil	Rated coil
code	voltage		voltage	voltage	resistance	power
	VAC	Hz	VAC, 60Hz	VAC, 60Hz	2 Ω±10%	VA
12	12	60	9.6	1.2	9.1	4
24	24	60	19.2	2.4	36.6	4
110	110	60	88	11	793	4
120	110/120	50/60	96	12	950	4
208	208	60	166.4	20.8	2841	4
240	220/240	50/60	192	24	3800	4
277	250/277	50/60	221.6	27 7	5485	4

Coil ve	ersions, <i>F</i>	AC coil (F ty	pe)			
Coil	Rated	Frequency	Operate	Release	Coil	Rated coil
code	voltage		voltage	voltage	resistance	power
	VAC	Hz	VAC, 60Hz	VAC, 60Hz	Ω±10%	VA
12	12	50	9.6	1.2	11.2	3.5
24	24	50	19.2	2.4	44.4	3.5
48	48	50	38.4	4.8	179.2	3.5
240	240	50	192	24	4355	3.5

All figures are given for coil without preenergization, at ambient temperature +23°C. For A type, 110V/120V, 50/60Hz. Signify 50Hz Operation at Nominal 110V, 60 Hz Operation at Nominal 120V.



Note: This chart only apply for T92 standard type. For coil data of T92 Antiexplosion sealed type and T92H type, please contact TE engineering.

Insulation Data

Initial dielectric strength	
between open contacts	1500V _{rms}
between contact and coil	4000V _{rms}
between adjacent contact	2000V _{rms}
Initial surge withstand voltage	
between contact and coil	8kV
Initial insulation resistance (@500VDC)	
between insulated elements	1x10 ⁹ Ω
Clearance/creepage	
between contact and coil	8mm clearance/9.5mm creepage

Other Data

Terminal type

Material compliance: EU RoHS/ELV, China RoHS, REACH, Halogen content refer to the Product Compliance Support Center at

<u>www.te.com/cu</u>	ustomersupport/rohssupportcenter
Ambient temperature	
DC coil	-55°C to 85°C
AC coil	-55°C to 65°C
Category of environmental protection	1
IEC 61810	RTI - dust protected,
	RTII - flux proof, RTIII - wash tight
Vibration resistance (functional)	1.65mm max amplitude, 10-55 Hz
Shock resistance (functional)	10G for 11msec
Shock resistance (destructive)	100G

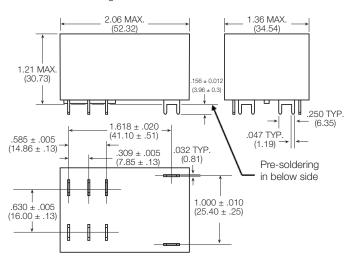
PCB / Quick Connect / Screw

³⁾ For Anti-explosion sealed type, the operate voltage is 80% of the rated coil voltage.



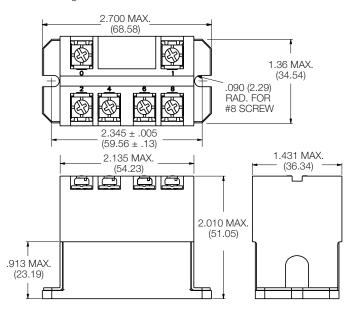
Dimensions

T92/T92H - Mounting and termination code 1



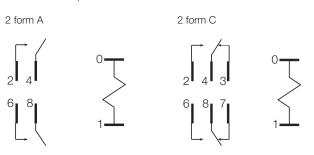
Note: Dimensions of the pins after tin soldering a) +0.3mm for the width and the thickness b) +1.0mm for the length

T92 - Mounting and termination code 5

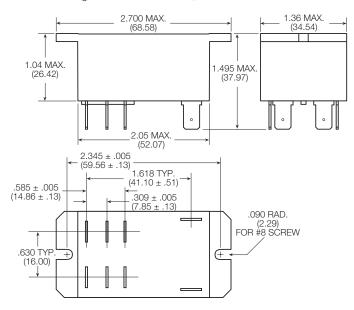


Terminal assignment

Bottom view on pins



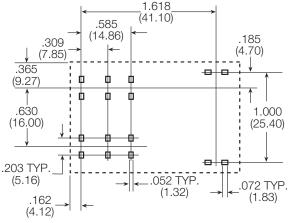
T92 - Mounting and termination code 2, 3 and 4



PCB layout

Bottom view on pins

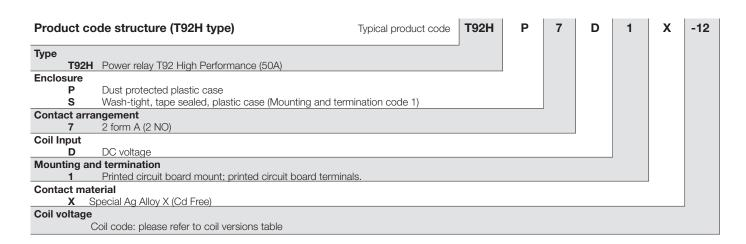
T92/T92H - Mounting and termination code 1



An alternate PC board layout utilizes .076 \pm .003 (1.93 \pm .076) diameter holes on the same center-to-center spacing shown above. Use of the rectangular holes is recommended for improved solderability.

Only necessary terminals are present on single throw models. Consequently, some holes will be unnecessary for single throw models.

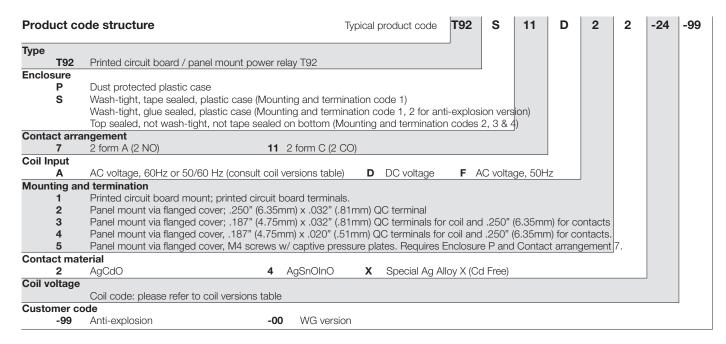




Product code	Enclosure	Contacts	Coil	Mounting	Contact Material	Coil	Part number
T92HP7D1X-12	Plastic dust cover	2 form A, 2 NO	DC	PCB terminals	Special Ag Alloy X (Cd Free)	12VDC	6-1423008-6
T92HP7D1X-24						24VDC	6-1423008-7
T92HP7D1X-48						48VDC	6-1423008-9

Note. This list represents the most common types and does not show all variants covered by this datasheet, other types on request.

Product code structure (T92 type)





Product Code	Enclosure	Contacts	Coil	Mounting	Contact Material	Coil	Part Number
T92P7A22-24	Plastic dust cover	2 form A, 2 NO	AC	Panel mount + quick connect	AgCdO	24 VAC	6-1393211-0
T92P7A22-120						120 VAC	5-1393211-7
T92P7A22-240						240 VAC	6-1393211-2
T92P7A22-277 T92P7A24-240					AgSnOlnO	277 VAC 240 VAC	6-1393211-3 3-1423008-3
T92P7A24-240				Panel mount + screw terminals	AgCdO	120 VAC	1423008-8
T92P7A52-120				Parier mount + screw terminals	AgCaC	240 VAC	1-1423008-2
T92P7D12-12			DC	PCB terminals		12 VDC	6-1393211-5
T92P7D14-12			DO	1 OD torrilliaio	AgSnOlnO	12 VDC	2-1423008-1
T92P7D12-24					AgCdO	24 VDC	6-1393211-6
T92P7D22-12				Panel mount + quick connect	, igouo	12VDC	6-1393211-9
T92P7D22-24				·		24 VDC	7-1393211-1
T92P7D22-48						48 VDC	7-1393211-2
T92P7D24-12					AgSnOlnO	12VDC	2-1423008-2
T92P7D24-24						24 VDC	1423008-9
T92P7D42-24					AgCdO		7-1393211-5
T92P7D52-12				Panel mount + screw terminals		12 VDC	1-1423008-0
T92P7D52-24		0.000		505		24 VDC	1423967-1
T92P11A12-120		2 form C, 2 CO	AC	PCB terminals		120 VAC	3-1393211-8
T92P11A22-12				Panel mount + quick connect		12 VAC	3-1393211-9
T92P11A22-24 T92P11A22-120						24 VAC 120 VAC	4-1393211-3 4-1393211-0
T92P11A22-120						240 VAC	4-1393211-4
T92P11A22-277						277 VAC	4-1393211-6
T92P11A24-240					AgSnOlnO	240 VAC	3-1423008-7
T92P11A42-120					AgCdO	120VAC	4-1393211-8
T92P11D12-12			DC	PCB terminals	, igouo	12 VDC	5-1393211-0
T92P11D22-12				Panel mount + quick connect			5-1393211-3
T92P11D22-24				·		24 VDC	5-1393211-4
T92P11D24-12					AgSnOlnO	12 VDC	3-1423008-5
T92P11D24-24						24 VDC	3-1423008-6
T92S7A12-24	Wash tight	2 form A, 2 NO	AC	PCB terminals	AgCdO	24 VAC	9-1393211-8
T92S7A12-120						120 VAC	9-1393211-7
T92S7A12-240						240 VAC	9-1393211-9
T92S7A22-24	Top sealed			Panel mount + quick connect		24 VAC	1393212-4
T92S7A22-120						120 VAC	1393212-2
T92S7A22-240 T92S7D12-12	Wash tight		DC	PCB terminals		240 VAC 12 VDC	1393212-5 1393212-8
T92S7D12-12	vvasii tigrit		DC	FOD terrillials		24 VDC	1-1393212-0
T92S7D12-24						48 VDC	1-1393212-1
T92S7D12-110						110 VDC	1393212-7
T92S7D14-12					AgSnOlnO	12 VDC	1-1423008-6
T92S7D14-24						24 VDC	1-1423008-8
T92S7D22-12	Top sealed			Panel mount + quick connect	AgCdO	12 VDC	1-1393212-4
T92S7D22-18						18 VDC	1-1393212-5
T92S7D22-24						24 VDC	1-1393212-7
T92S7D22-110						110 VDC	1-1393212-3
T92S11A12-24	Wash tight	2 form C, 2 CO	AC	PCB terminals		24 VAC	8-1393211-1
T92S11A12-120						120 VAC	8-1393211-0
T92S11A12-240						240 VAC	8-1393211-2
T92S11A22-12	Top sealed			Panel mount + quick connect		12 VAC	8-1393211-3
T92S11A22-24						24 VAC	8-1393211-6
T92S11A22-120						120 VAC	8-1393211-4
T92S11A22-240	Wash tight		DC	PCB terminals		240 VAC 12 VDC	8-1393211-7
T92S11D12-12 T92S11D12-24	ขของก แบกเ		DC	FOD terminals		24 VDC	8-1393211-9 9-1393211-0
T92S11D12-24						48 VDC	9-1393211-1
T92S11D12-110						110 VDC	8-1393211-8
T92S11D22-12	Top sealed			Panel mount + quick connect		12 VDC	9-1393211-3
T92S11D22-24	.55 300.00			- 23.05 most control		24 VDC	9-1393211-4
T92P7D12-12-99	Plastic dust cover	2 form A, 2 NO	DC	PCB terminals	AgCdO	12VDC	2-2071223-3
T92S7D1X-12-99	Wash tight	, ,,			Special Ag Alloy	12VDC	6-1423008-1
T92S7D2X-12-99				Panel mount + quick connect	X (Cd Free)	12VDC	6-1423008-2
T92S7A22-240-00	Top Sealed(WG)		AC		AgCdO	240VAC	2-2071223-4
T92S7D12-12-00	Wash tight (WG)		DC	PCB terminals		12VDC	1-2071223-7

Note. This list represents the most common types and does not show all variants covered by this datasheet, other types on request.

Mouser Electronics

Authorized Distributor

Click to View Pricing, Inventory, Delivery & Lifecycle Information:

TE Connectivity: