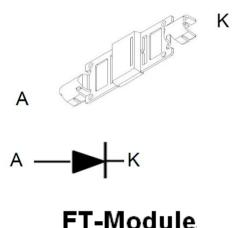


Good-ARK Flectronics

40A,50V Schottky Barrier Rectifier

Features

- Ultra low forward voltage, low power loss
- Guarding for over voltage protection
- Low leakage current
- High surge current
- Plastic package has underwriters Laboratory Flammability Classification 94V-0
- Halogen-free according to IEC 61249-2-21





Applications

Solar Power

FT-Module

Mechanical Data

- Case: Epoxy, Molded
- Weight: 3.3grams (approximately)
- Finish: All External Surfaces Corrosion Resistant and Terminal Leads are Readily Solderable
- Lead Temperature for Soldering Purposes: 260°C Max. for 10 sec
- Shipped 40 units per plastic tube

Maximum Ratings & Electrical Characteristics(TA=25°C unless otherwise noted)					
Parameter	Symbol	GFT4050SM	Unit		
Maximum repetitive peak reverse voltage		50	V		
Maximum RMS voltage		36	V		
Maximum DC blocking voltage		50	V		
Maximum average forward		40	Α		
Peak forward surge current,8.3ms single half sine-wave superimposed on rated load		300	Α		
Peak repetitive reverse current per leg at tp=4.0us ,1KHz		3.0	Α		
Junction Temperature in DC forward Current without reverse bias, t≤1h		-55 to +200	°C		
Storage temperature range	Тѕтс	-55 to +150	°C		



Electrical Specifications (TA=25°C unless otherwise noted)						
Parameter	Symbol	Test Conditions	Тур	Max	Unit	
Forward Drop Voltage (Note1)	VF	IF=20A, TJ =25°C	-	0.50	V	
		IF=20A, TJ =125℃	-	0.42		
		IF=40A, TJ =25°C	-	0.58		
		IF=40A, TJ =125℃	-	0.52		
Reverse leakage current @VR (Note2)	lR	VR=50V,TJ =25℃	-	200	uA	
		VR=40V,TJ =100°C	-	25	mA	

Thermal-Mechanical Specifications (TA=25°C unless otherwise noted)				
Parameter	Symbol	Тур	Unit	
Thermal Resistance, Junction to Case	Rejc	0.7	°C /W	

Note:

- 1. Pulse test with PW=0.3ms, duty cycle=2%
- 2. Pulse test with PW=30ms



Ratings and Characteristics Curves

(TA = 25°C unless otherwise noted)

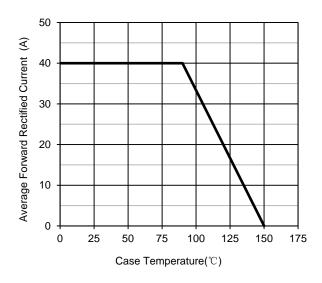


Fig.1 – Forward Current Derating Curve

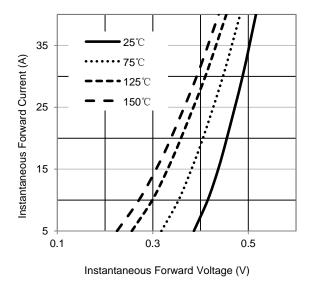


Fig.3 - Typical Forward Voltage Characteristics

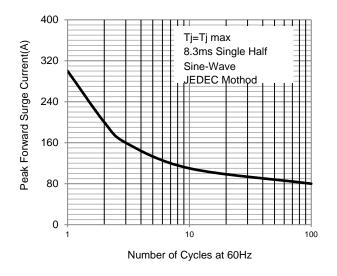
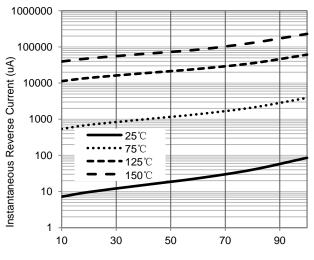


Fig.2 - Maximum Non-Repetitive Surge Current



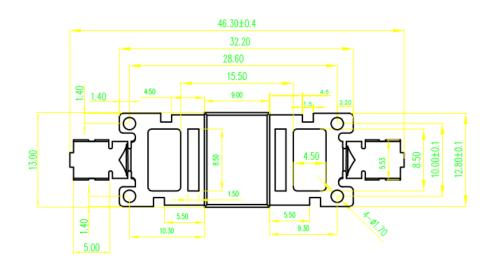
Percent of Rated Peak Reverse Voltage (%)

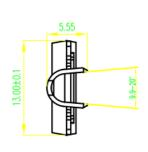
Fig.4 - Typical Reverse Current Characteristics

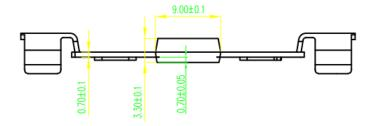


Package Outline Dimensions (Unit: millimeters)

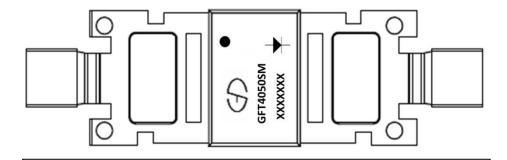
FT-Module







Marking Outline



- Logo Mark: 🖒 1.
- 2. Part Name: GFT4050SM
- Data Code: XXXXXXX 3.
- Polarity: 4.





Revision History

Document Version	Date of release	Description of changes
Rev.A	2021.08.04	Released Datasheet





Good-ARK Electronics

Disclaimers

These materials are intended as a reference to assist our customers in the selection of the Suzhou Good-Ark product best suited to the customer's application; they do not convey any license under any intellectual property rights, or any other rights, belonging to Suzhou Good-Ark Electronics Co., Ltd.or a third party.

Suzhou Good-Ark Electronics Co., Ltd. assumes no responsibility for any damage, or infringement of any third-party's rights, originating in the use of any product data, diagrams, charts, programs, algorithms, or circuit application examples contained in these materials.

All information contained in these materials, including product data, diagrams, charts, programs and algorithms represents information on products at the time of publication of these materials, and are subject to change by Suzhou Good-Ark Electronics Co., Ltd. without notice due to product improvements or other reasons. It is therefore recommended that customers contact Suzhou Good-Ark Electronics Co., Ltd. or an authorized Suzhou Good-Ark Electronics Co., Ltd. for the latest product information before purchasing a product listed herein. The information described here may contain technical inaccuracies or typographical errors. Suzhou Good-Ark Electronics Co., Ltd. assumes no responsibility for any damage, liability, or other loss rising from these inaccuracies or errors. Please also pay attention to information published by Suzhou Good-Ark Electronics Co., Ltd. by various means, including our website home page. (http://www.goodark.com)

When using any or all of the information contained in these materials, including product data, diagrams, charts, programs, and algorithms, Please be sure to evaluate all information as a total system before making a final decision on the applicability of the information and products. Suzhou Good-Ark Electronics Co., Ltd. assumes no responsibility for any damage, liability or other loss resulting from the information contained herein.

The prior written approval of Suzhou Good-Ark Electronics Co., Ltd. is necessary to reprint or reproduce in whole or in part these materials.

Please contact Suzhou Good-Ark Electronics Co., Ltd. or an authorized distributor for further details on these materials or the products contained herein.